

WAVERLEY SQUARE

EDINBURGH



Waverley Square is an exciting new development located in the heart of Edinburgh's historic Old Town, a UNESCO World Heritage site steeped in history and culture. Featuring 66 stylish apartments, mews and galleried penthouses, this striking new destination will appeal to anyone seeking a contemporary home that is anything but ordinary.

Situated just off the world famous Royal Mile, everything you could wish for is right on your doorstep at Waverley Square, including some of Edinburgh's finest shopping, cosmopolitan bars, restaurants and live entertainment. And you won't have to go far to find some of the capital's most iconic landmarks, with Edinburgh Castle, the Scottish Parliament and Arthur's Seat all close at hand. For travel further afield, the development enjoys unrivalled connectivity – Waverley Train Station is right next door and access to the city's bus and tram network is just a short walk away.

Forming part of the 7.5 acre/£240m New Waverley regeneration initiative, Waverley Square is set to become one of the most sought after addresses in one of the world's most popular cities.









LOCATION

FETTES COLLEGE

Walk 46 mins | Drive 17 mins

MULTREES WALK

Walk 9 mins | Drive 4 mins

EDINBURGH AIRPORT

8.3 miles | Drive 30 mins

EDINBURGH NEW TOWN

PRINCES STREET

Walk 9 mins | Drive 4 mins

FINANCIAL DISTRICT

Walk 23 mins | Drive 7 mins

PRINCES STREET

EDINBURGH CASTLE

Walk 9 mins | Drive 5 mins

ROYAL MILE

HAYMARKET STATION

AT THE HEART OF EVERYTHING

Step out of your home at Waverley Square and, within a few minutes, you could be walking down to The Palace of Holyroodhouse, the Scottish Parliament and Holyrood Park, making your way up to Edinburgh Castle or having a stroll through Princes Street Gardens. It's not just the city's historic sites that are close by, there's also great shopping, including luxury brands, such as Harvey Nichols and Burberry, on George Street and Multrees Walk, and the quirkier boutiques of the West End. When dining out you will be spoiled for choice, from fine dining at Michelin starred restaurants like The Kitchin, to enjoying Scottish specialities in the many pubs throughout the Capital.

ROYAL MILE

Walk 1 mins | Drive 1 mins

EDINBURGH OLD TOWN

GEORGE HERIOT'S SCHOOL

Walk 18 mins | Drive 8 mins

Waverley Square is within easy access of Edinburgh's world-class theatres, concert halls, museums and historic buildings. Located in Edinburgh's Old Town and steeped in history, its cobbled streets are surrounded by beautiful architecture and home to the annual Edinburgh Festival.

For families with children of school age or those embarking on further education, Waverley Square offers the perfect home. Most of the University's main campus buildings can be reached on foot, as can the

city's College of Art. A wide choice of other educational establishments are also easily accessible, including many world-renowned independent schools.

Waverley Square also boast enviable connectivity. It's adjacent to Edinburgh's Waverley Station, which puts Glasgow, London and the rest of the UK within easy reach. The city's bus and tram network is within easy reach of Waverley Square, with Edinburgh International Airport just a short tram ride away.

WAVERLEY SQUARE



EDINBURGH WAVERLEY

Walk 5 mins | Drive 2 mins

London: 5 hrs	Leeds: 3 hrs
Manchester: 3 hrs	Newcastle: 1.5 hrs
Birmingham: 5 hrs	Glasgow: 1hr

PALACE OF HOLYROOD HOUSE

Walk 8 mins | Drive 2 mins

SCOTTISH PARLIAMENT BUILDING

Walk 6 mins | Drive 3 mins

UNIVERSITY OF EDINBURGH

Walk 18 mins | Drive 7 mins

THE MEADOWS

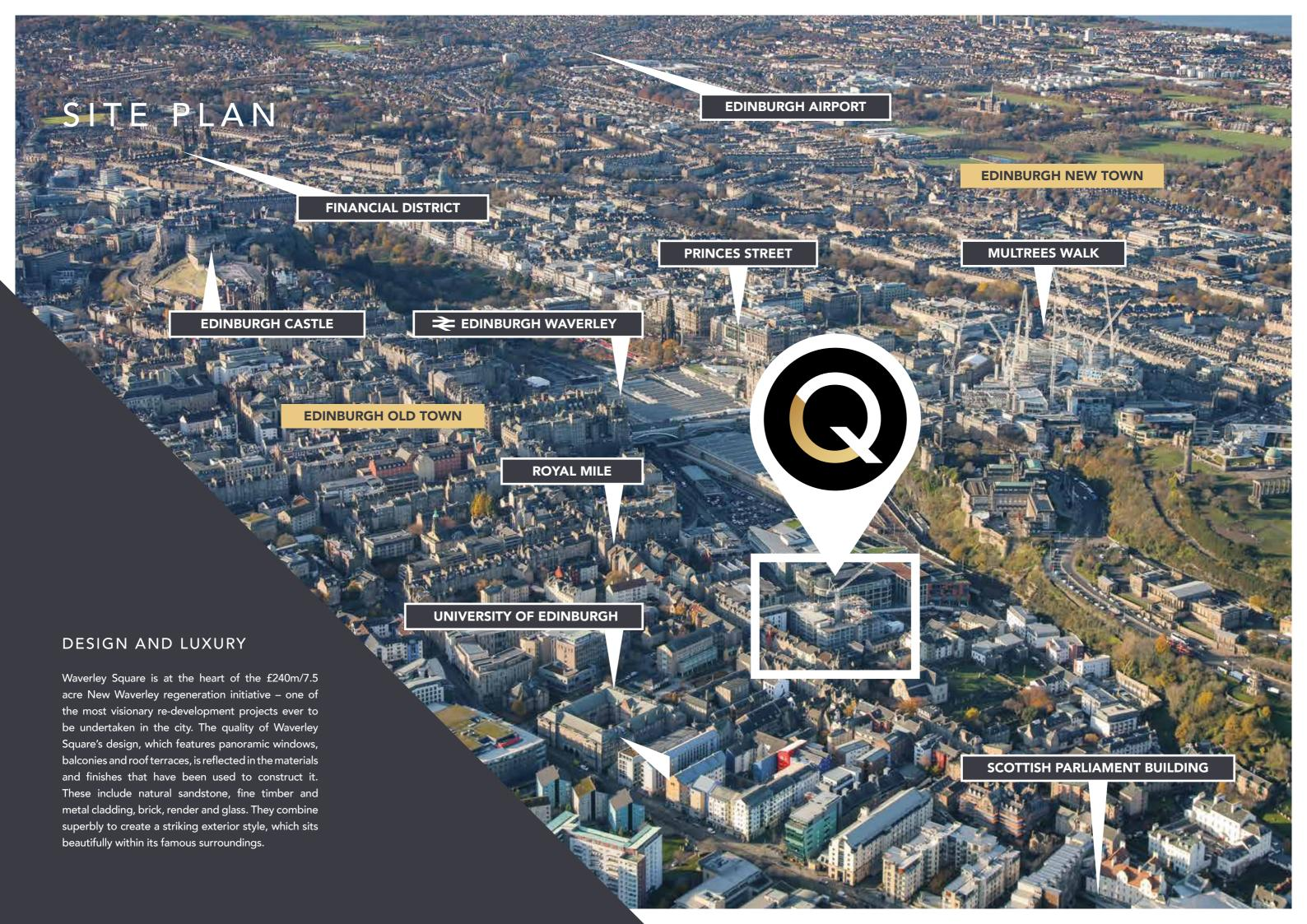
Walk 23 mins | Drive 8 mins

ARTHUR'S SEAT

Walk 34 mins | Drive 5 mins

EDINBURGH NAPIER UNIVERSITY

Walk 45 mins | Drive 14 mins







WAVERLEY SQUARE

Waverley Square comprises in this first phase a mix of 1, 2 and 3 bedroom apartments, mews and galleried penthouses. In all, 66 properties are available. The apartments and duplexes offer stylish contemporary living.



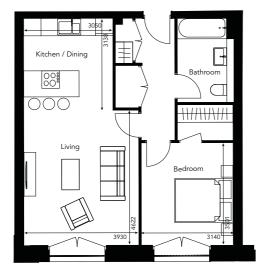








TYPE: T06
1 bed apartment



BLOCK A		
PLOT NUMBER	FLOORS	AREA
7,11,15	1,2,3	56 m² l 603 sq.ft

TYPE: T17 3 bed apartment



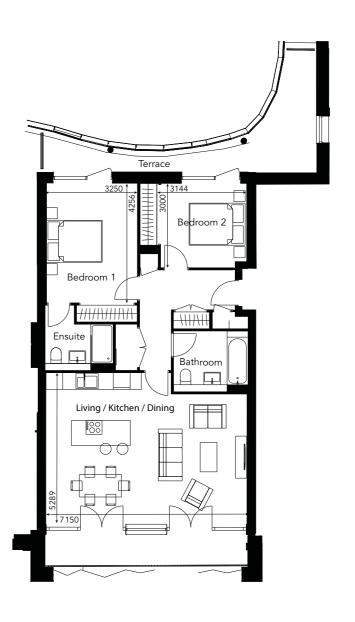
	BLOCK A	
PLOT NUMBER	FLOORS	AREA
18	4	118 m² 1270 sq.ft

TYPE: T18
1 bed apartment



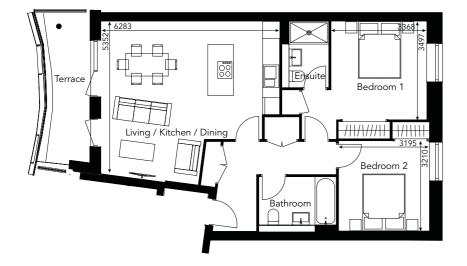
BLOCK A		
PLOT NUMBER	FLOORS	AREA
19	4	49 m² l 527 sq.ft

TYPE: **T19**2 bed apartment



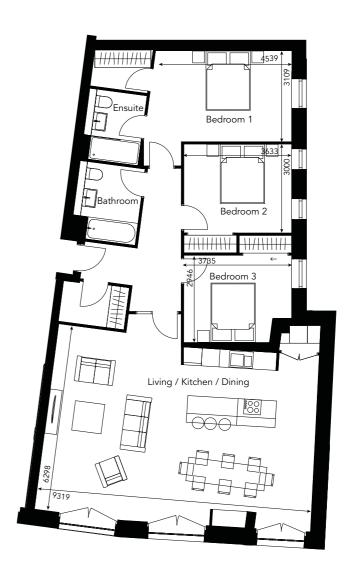
	BLOCK A	
PLOT NUMBER	FLOORS	AREA
8, 12, 16, 20	1, 2, 3, 4	86 m² 926 sq.ft

TYPE: T04
2 bed apartment



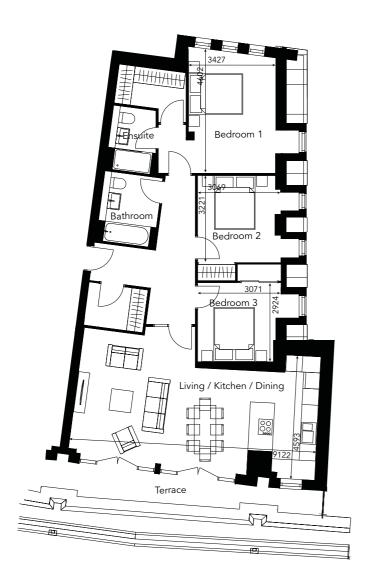
BLOCK A		
PLOT NUMBER	FLOORS	AREA
5, 9, 13, 17	1, 2, 3, 4	78 m² 840 sq.ft

TYPE: T05 3 bed apartment



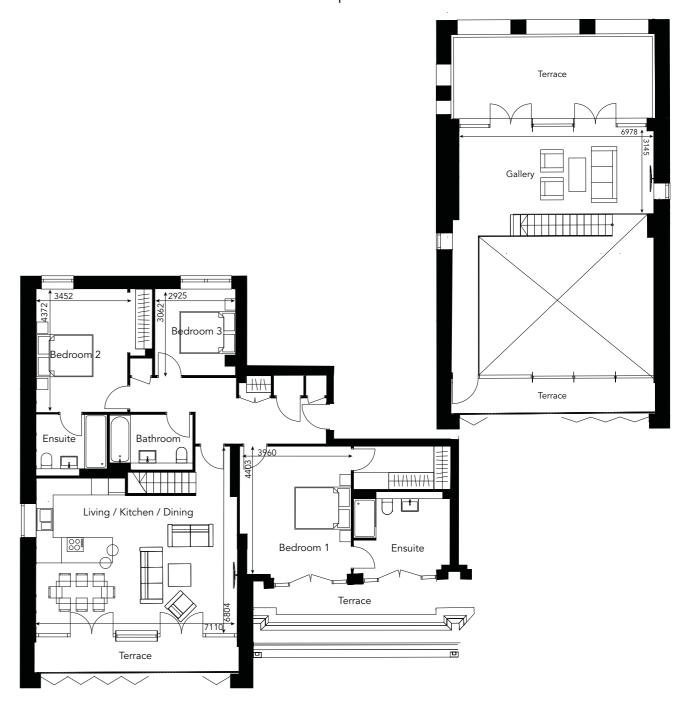
	BLOCK A	
PLOT NUMBER	FLOORS	AREA
6, 10, 14	1, 2, 3	127 m² 1367 sq.ft

TYPE: T24
3 bed apartment




BLOCK A		
PLOT NUMBER	FLOORS	AREA
21	5	111 m² 1195 sq.ft

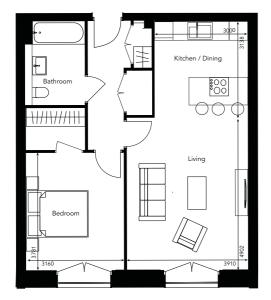
TYPE: **T25**3 bed apartment



	BLOCK A	
PLOT NUMBER	FLOORS	AREA
22	5 & 6	157 m² 1690 sq.ft

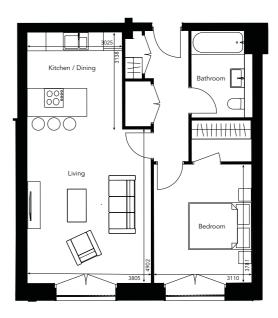


TYPE: T07
1 bed apartment



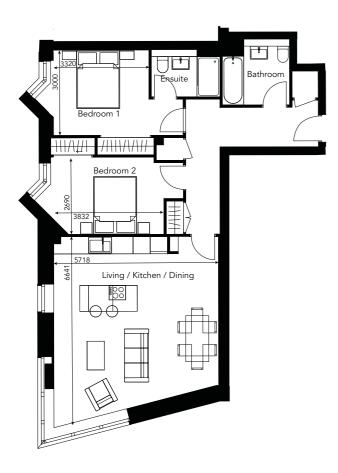
	BLOCK B	
PLOT NUMBER	FLOORS	AREA
24, 30, 36	1, 2, 3	58 m² l 624 sq.ft

TYPE: T08 1 bed apartment



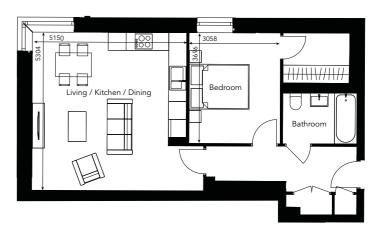
	BLOCK B	
PLOT NUMBER	FLOORS	AREA
25, 31, 37	1, 2, 3	57 m² 614 sq.ft

TYPE: T09
2 bed apartment



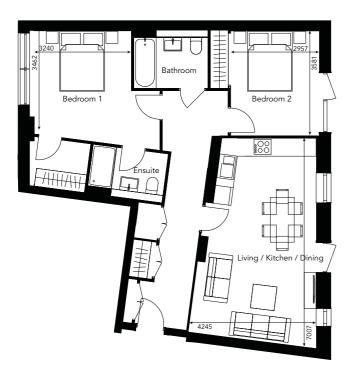
	BLOCK B	
PLOT NUMBER	FLOORS	AREA
26	1	85 m² 915 sq.ft

TYPE: T10 1 bed apartment



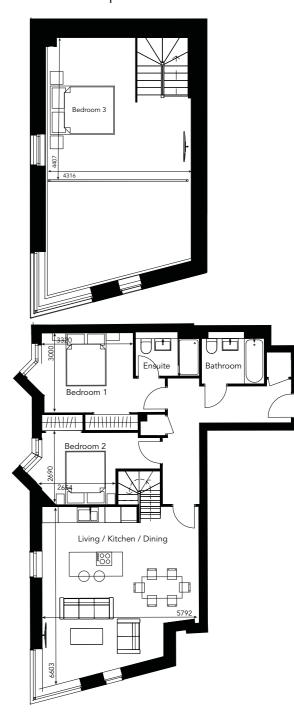
	BLOCK B	
PLOT NUMBER	FLOORS	AREA
27, 33, 39	1, 2, 3	59 m² l 635 sq.ft

TYPE: T11
2 bed apartment



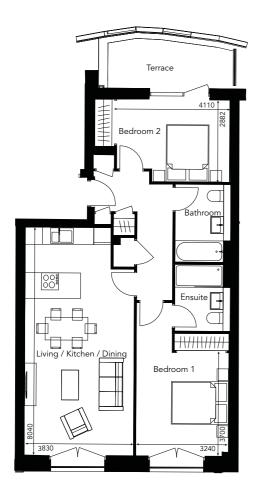
	BLOCK B	
PLOT NUMBER	FLOORS	AREA
28, 34, 40	1, 2, 3	81 m² 872 sq.ft

TYPE: T16
3 bed apartment



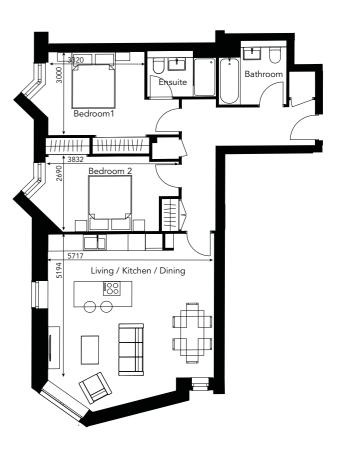
	BLOCK B	
PLOT NUMBER	FLOORS	AREA
44	4 & 5	100 m ² 1076 sq.ft

TYPE: T20
2 bed apartment



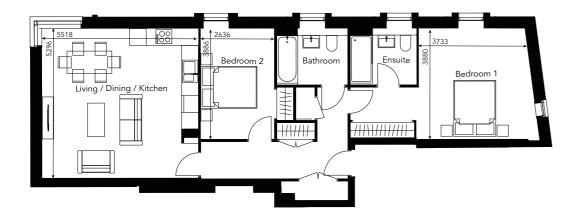
	BLOCK B	
PLOT NUMBER	FLOORS	AREA
23, 29, 35	1, 2, 3	79 m² l 850 sq.ft

TYPE: T21 2 bed apartment



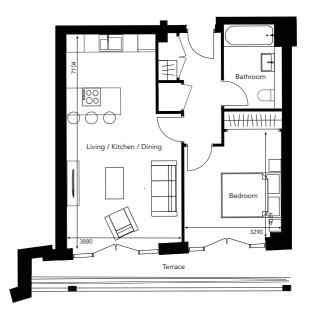
BLOCK B		
PLOT NUMBER	FLOORS	AREA
32, 38	2, 3	84 m² l 904 sq.ft

TYPE: T22
2 bed apartment



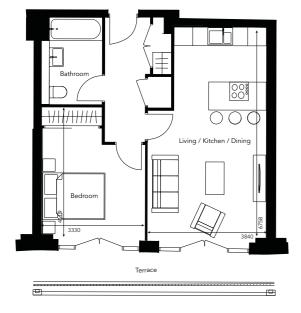
	BLOCK B	
PLOT NUMBER	FLOORS	AREA
45	4	84 m² 904 sq.ft

TYPE: **T31**1 bed apartment



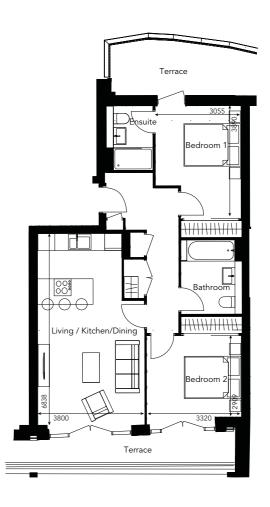
	BLOCK B	
PLOT NUMBER	FLOORS	AREA
43	4	52 m² 560 sq.ft

TYPE: T30
1 bed apartment




	BLOCK B	
PLOT NUMBER	FLOORS	AREA
42	4	52 m² 560 sq.ft

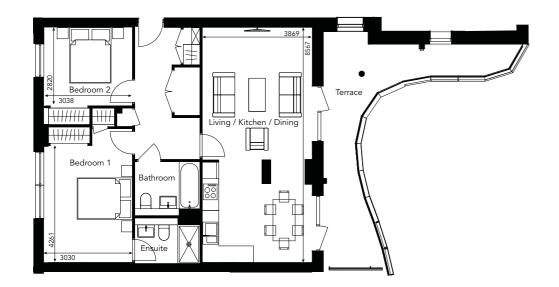
TYPE: **T29**2 bed apartment



	BLOCK B	
PLOT NUMBER	FLOORS	AREA
41	4	69 m² 743 sq.ft

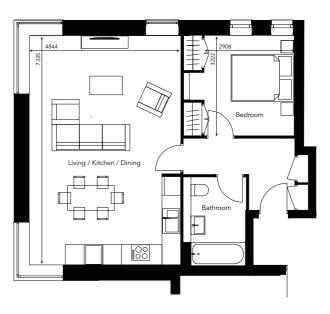


TYPE: T12
2 bed apartment



BLOCK C		
PLOT NUMBER	FLOORS	AREA
49, 52, 55	1, 2, 3	81 m² 872 sq.ft

TYPE: T13 1 bed apartment



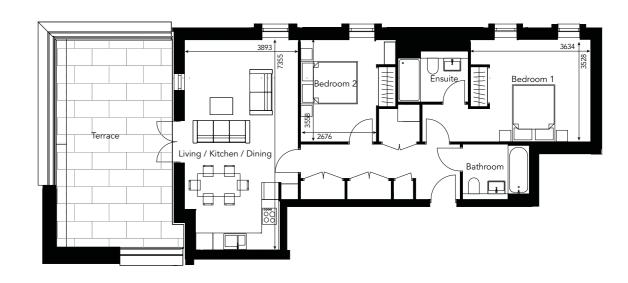
	BLOCK C	
PLOT NUMBER	FLOORS	AREA
50, 53	1, 2	60 m² 646 sq.ft

TYPE: T14
1 bed apartment



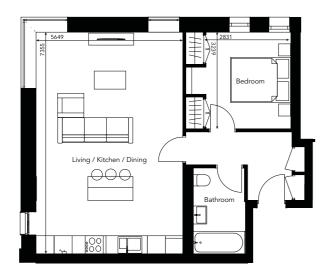
	BLOCK C	
PLOT NUMBER	FLOORS	AREA
48, 51, 54	G, 1, 2	52 m² 560 sq.ft

TYPE: T15 2 bed apartment



BLOCK C		
PLOT NUMBER	FLOORS	AREA
56	3	80 m² 861 sq.ft

TYPE: T28
1 bed apartment



BLOCK C		
PLOT NUMBER	FLOORS	AREA
47	G	60 m² l 646 sq.ft

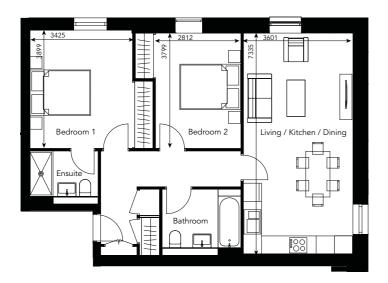
TYPE: **T28A**

1 bed apartment



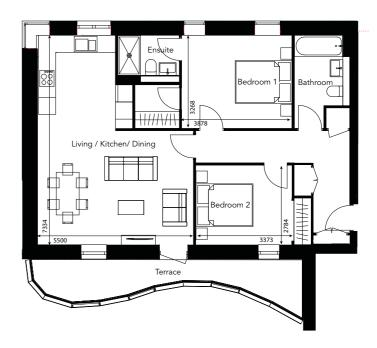
вьоск с		
PLOT NUMBER	FLOORS	AREA
46	G	65 m² 700 sq.ft

TYPE: T01
2 bed apartment



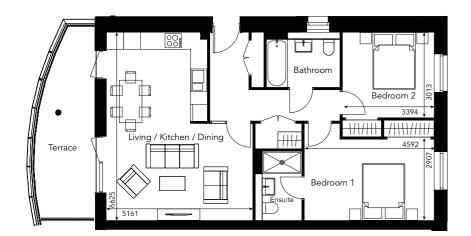
BLOCK D		
PLOT NUMBER	FLOORS	AREA
61, 64, 67	1, 2, 3	74 m² 797 sq.ft

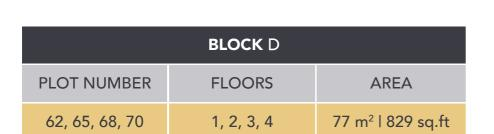
TYPE: T02 2 bed apartment



BLOCK D		
PLOT NUMBER	FLOORS	AREA
60, 63, 66	1, 2, 3	81 m² 872 sq.ft

TYPE: T03
2 bed apartment





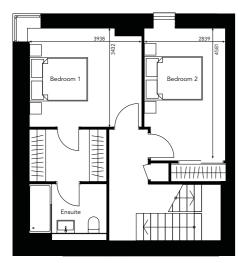


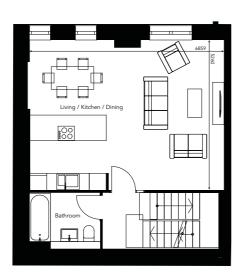
TYPE: T23

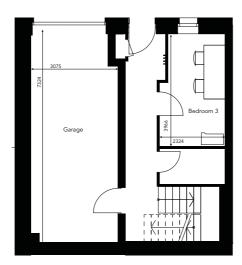
3 bed apartment

BLOCK D		
PLOT NUMBER	FLOORS	AREA
69	4	127 m² 1367 sq.ft

TYPE: M1
3 bed mews

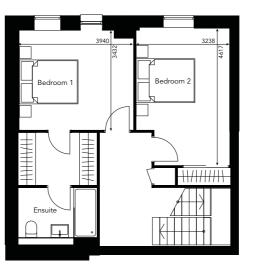


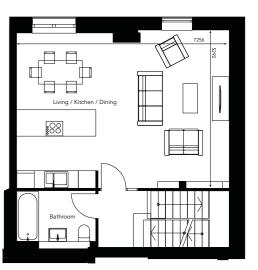


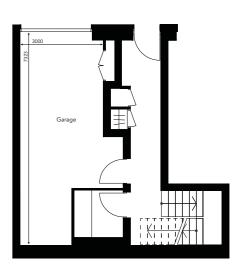


BLOCK D		
PLOT NUMBER	FLOORS	AREA
57	LB & UB & G	126 m² 1356 sq.ft

TYPE: M2 2 bed mews

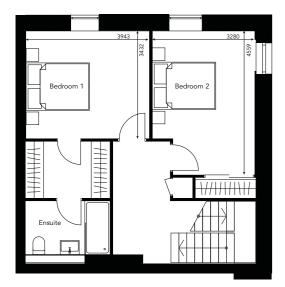


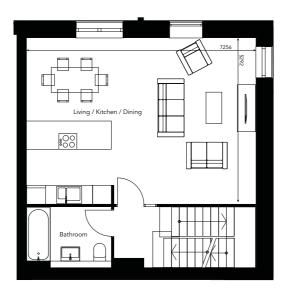


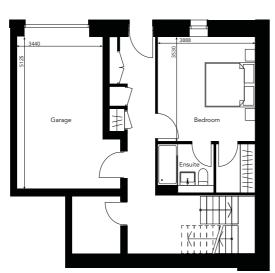


BLOCK D		
PLOT NUMBER	FLOORS	AREA
58	LB & UB & G	124 m² 1335 sq.ft


TYPE: M3
3 bed mews








BLOCK D		
PLOT NUMBER	FLOORS	AREA
59	LB & UB & G	150 m² 1615 sq.ft







SPECIFICATION

KITCHEN

- ➤ Contemporary German kitchens by Leicht supplied by Kitchens International
- ➤ Systemstone work surface
- ➤ Siemens electric stainless steel single oven and microwave (1 & 2 beds)
- ➤ Siemens electric stainless steel single oven and microwave combination oven (3 beds)
- ► Siemens cooker hood (Bosch when ceiling mounted over island)
- ▶ Siemens 4 burner induction hob to 1 & 2 beds
- ▲ Siemens flex zone induction hob to 3 beds
- ► Siemens integrated fridge freezer
- ► Siemens integrated dishwasher
- ➤ Siemens washer/dryer (integrated in kitchen/ freestanding in utility)
- ► Blanco sink and tap
- ▶ Recessed LED tri tone spot lights below wall units and in flyover shelves
- ▶ Recessed LED strip lighting in floating shelves
- ▲ Cutlery tray
- ▶ Pull out bin/waste separation
- **■** USB point

BATHROOM/EN-SUITE

- ▲ Ladder style matt anthracite heated towel rail
- **▲** Laufen sanitaryware
- ► Vanity unit below basin and matching bath panel
- ► Vado chrome pillar mixer tap
- ▶ Low profile white shower tray with frameless glass door and thermostatic shower (en-suite)
- ▲ Matt white chrome downlights
- ▲ Mirror above bulkhead

BEDROOMS

- ► Single digital TV point (Master bedroom only)
- ► Fitted wardrobes (Master bedroom and bedroom 2 only)

ELECTRICAL

- ► Provision for SkyQ
- ► Combined TV/DAB/Satellite outlet with double telephone outlet to lounge
- ▲ Ample sockets throughout (satin stainless steel sockets/light switches to kitchen above worktop and open plan lounge (white elsewhere).
- Low energy light bulbs to all lighting points

HEATING

- ► Combination boiler/single-zone heating system with programmable controls
- ► Thermostatic heating control
- ► Contemporary vertical flat panel radiators to living/kitchen in anthracite, horizontal anthracite elsewhere

DECORATION, FIXTURES & FITTINGS

- ► Contemporary solid flush foil faced pass doors in Alpine finish
- ► Timber/Aluminium clad windows grey internally and externally
- ► Ironmongery matching contemporary satin stainless steel lever handle and rose to all internal doors

EXTERNAL/COMMUNAL

- ► Wireless alarm system and hard wired sounder with LED light (mews only)
- ► External light (to balcony/terrace/mews)
- ► Privacy screens to balconies/terrace where applicable
- ► Secure video entry system
- ► Private basement parking
- Landscaped courtyard

FLOORING

► Luxury vinyl tiling (LVT) to halls/kitchen/living/ dining areas, quality carpet to bedrooms, designer tiling to wet areas





The plans, illustrations, photography, lifestyle images and dimensions (metric and imperial) included in this brochure are indicative. Computer generated images are from an imaginary viewpoint and are designed to portray the development characteristics rather than serve as an accurate description of properties. Whilst every effort has been made to ensure the accuracy of these details, we operate a policy of continuous product development and therefore individual features and specifications may vary at the discretion of Queensberry Properties. We reserve the right to make adjustments to house types and consequently these particulars and the contents thereof do not form or constitute a representation warranty, or part of any contract.



CONTACT

Email: waverleysquare@queensberryproperties.co.uk

Tel: 0131 600 0210

www.waverley-square.com